Battery Replacement and Reset for 2017 Land Rover Discovery 5

Function description: battery replacement and reset for 2017 Land Rover Discovery 5 Supported product: Launch's full range of comprehensive diagnostic equipment Tested model: 2017 Land Rover Discovery 5

Procedure

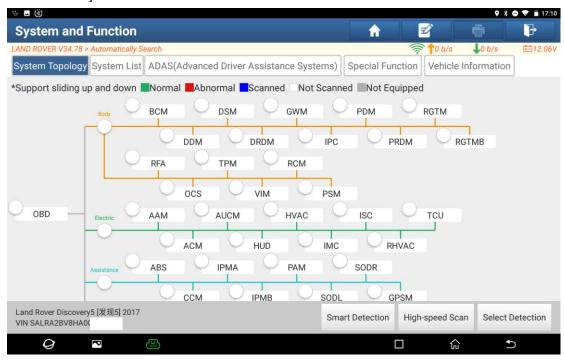
1. Due to battery aging and lack of electricity, the battery of a 2017 Land Rover Discovery 5 is replaced with a new original battery, and the new battery needs to be reset.







2. Use 431PADV to enter the Land Rover diagnostic software and click [Special Function].

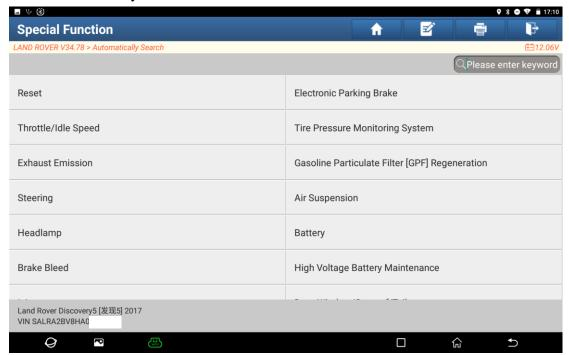


3. Click 【Common Special Function】.

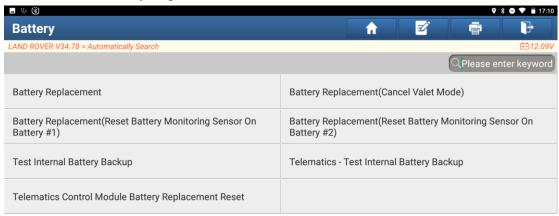




4. Click 【Battery】.

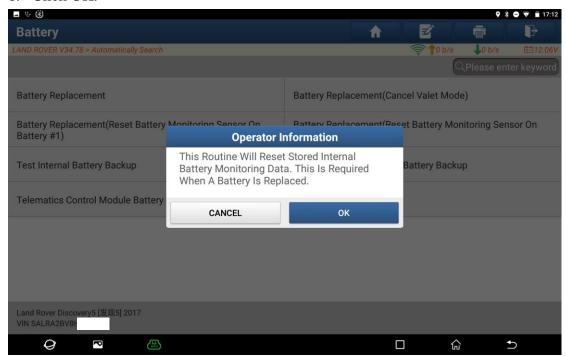


5. Choose 【Battery Replacement】.

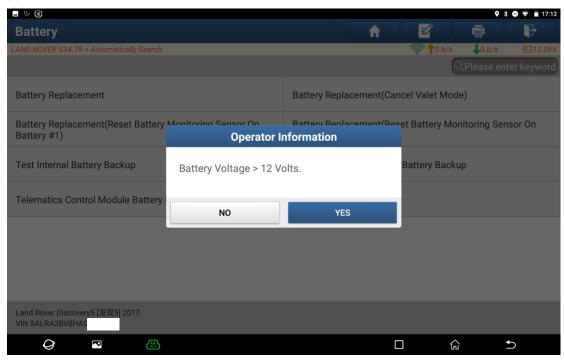




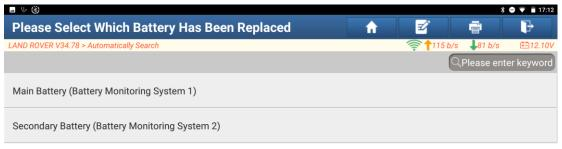
6. Click OK.



7. Click "Yes".

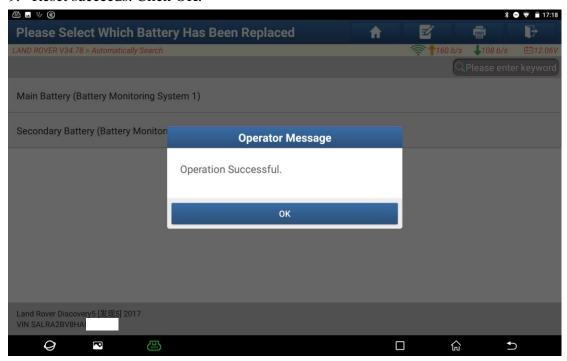


8. Click [Main Battery].





9. Reset succeeds. Click OK.



Statement:

The content of this document is copyrighted by Shenzhen Launch Tech Co., Ltd., and no individual or organization may quote or reprint it without consent.