
# HYUNDAI 2024 Elantra (CN7) Oil-pressure Characteristics Input (AT Replacement)

# **Function Description:**

1. This function is to enter the serial number and the oil-pressure characteristics of the barcode sticker attached to the transmission into TCU when the transmission is replaced.

The barcode (or QR code) sticker is shown below:

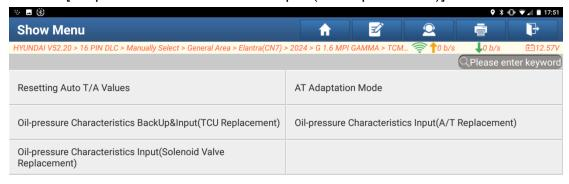


## **Attention:**

- 1. Ignition ON
- 2. Shift lever: P
- 3. Vehicle speed: 0 km/h
- 4. Engine stopped

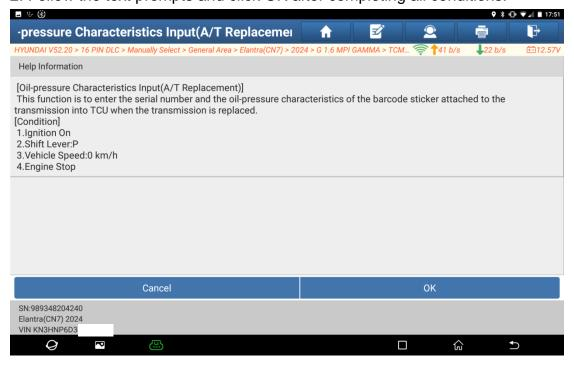
## **Procedure:**

1. Click [Oil-pressure Characteristics Input (AT Replacement)].

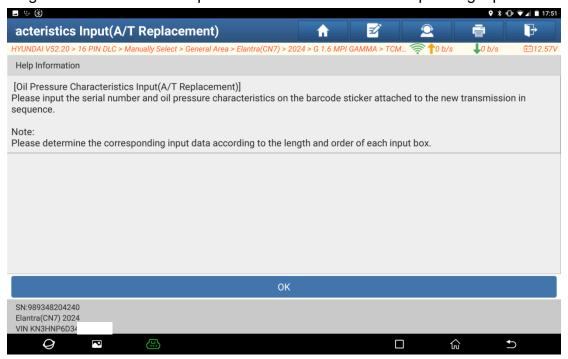




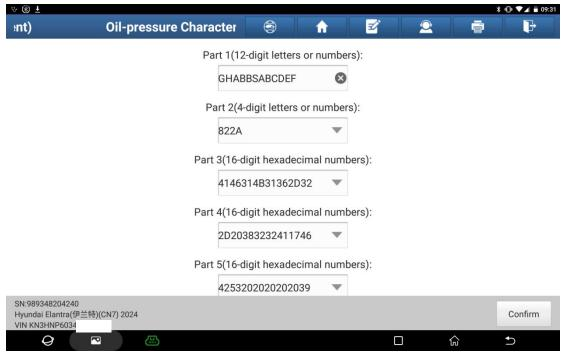
2. Follow the text prompts and click OK after completing all conditions.



3. Input the serial number and oil pressure characteristics on the barcode sticker attached to the new transmission in sequence, and pay attention to the length and order of each input box to determine the corresponding input data.



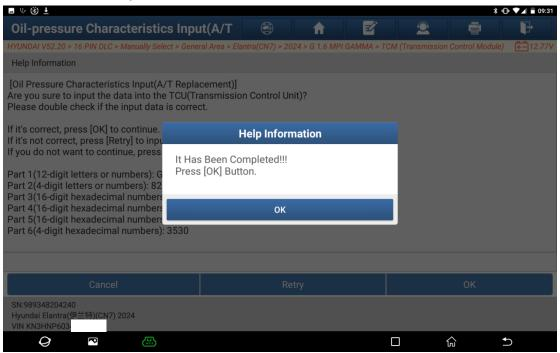
4. After inputting the corresponding values, click OK.



5. Confirm the input data. If you need to change the data, you can click [Retry]. After confirming that they are all correct, click OK.



6. The test is completed.



### **Statement:**

The content of this document is copyrighted by LAUNCH TECH CO., LTD., and no individual or organization may quote or reprint it without consent.